Introcan Safety [®] 3	Gauge (G)	Cathete inch	r length mm	Catheter ø mm	Flow Rate ml/min	Flow Rate ml/hour	Catheter Material	Art. Code No. (REF) - EU
	24	3/4	19	0.7	22	1320	PUR	4251127-01
	22	1	25	0.9	35	2100	PUR	4251128-01
	20	1	25	1.1	65	3900	PUR	4251129-01
	20	1 1/4	32	1.1	60	3600	PUR	4251130-01
	20	2	50	1.1	55	3300	FEP*	4251144-01
	20	2	50	1.1	55	3300	PUR	4251137-01
	18	1 1/4	32	1.3	105	6300	PUR	4251131-01
	18	1 3/4	45	1.3	100	6000	PUR	4251132-01
	16	1 1/4	32	1.7	195	11700	PUR	4251136-01
	16	2	50	1.7	185	11100	PUR	4251133-01
	14	1 1/4	32	2.2	325	19500	PUR	4251135-01
	14	2	50	2.2	310	18600	PUR	4251134-01

Not made with DEHP, Latex/Natural Rubber, PVC.

* FEP as alternative firmer material¹², e.g. for arterial access

Sales units: 200 pcs. (4 boxes x 50 pcs)

REFERENCES

- 1. Tosini W, Ciotti C, Goyer F, Lolom I, L'Heriteau F, Abiteboul D, et al. Needlestick Injury Rates According to Different Types of Safety-Engineered Devices: Results of a French Multicenter Study. Infect Control Hosp Epidemiol. 2010 Apr;31(4):402-7
- 2. Suzuki T., Fukuyama H., Nishiyama J., Oda M., Takahashi M. Differences in Penetration Force of Intravenous Catheters: Effect of Grinding Methods on Inner Needles of Intravenous Catheters. Tokai J Exp Clin Med. 2004; 29(4): 175–181.
- 3. Haeseler G. Hildebrand M. Fritscher J. Efficacy and base of use of an intravenous catheter designed to prevent blood leakage: a prospective observational trial. 2015. J Vasc Access: 1-4.
- 4. Cooper D. Whitfield M.D. Newton D. Chiarella J. Machaczek KK. Introduction of a non-ported peripheral intravenous catheter with multiuse blood control septum offers improvements in the overall efficiency of the procedure and is clinically well accepted. Int. J of Healthcare Techn and Mgmt. January 2016; 1-20.
- 5. Jagger J, Bentley MB. Injuries from vascular access devices: high risk and preventable. Collaborative EPINet Surveillance Group. Journal of Infusion Nursing. 1997 Nov-Dec;20(6 Suppl):533-9.
- 6. Sossai D. et al. Efficacy of safety catheter devices in the prevention of occupational needlestick injuries: applied research in the Liguria Region (Italy). J Prev Med Hyg. 2016; 57: E110-E114.
- 7. Gorski, L et al. Infusion Therapy: Standards of practice. Journal of Infusion Nursing. 2016; Vol 39 (1S): S72-73.
- 8. Schears G. Summary of Product Trials for 10,164 Patients: Comparing an Intravenous Stabilizing Device to Tape. J Infus Nurs. August 2006; 29(4):225-31.
- 9. Mensor L. Dirogio D. Souza C. Contadin R. Cost-Effectiveness of safety engineered peripheral catheters with an integrated stabilization platform under the perspective of hospitals in Brazil. BR J of Health Econ. April 2016;18(1):3-10.
- 10. Richardson D, Kaufman L. Reducing blood exposure risks and costs associated with SPIVC insertion. Nurs Manage. 2011 Dec;42(12):31-34.
- 11. Jagger J. Perry J. Parker G. Phillips EK. Nursing 2011 survey results: Blood exposure risk during peripheral I.V. catheter insertion and removal. Nursing. 2011;41[12]: 45–49.
- 12. Maki D.G. Ringer M. Risk Factors for infusion-related Phlebitis with Small Peripheral Venous Catheters: A randomized Controlled Trial. Ann Intern Med. 1991 May 15; 114(10):845-54.

B. Braun Medical B.V. | +31 (0)412 67 24 11 | customercare.nl@bbraun.com | www.bbraun.nl

The information contained in this communication is strictly confidential, may constitute inside information, and is intended only for the use of the addressee. It is the property of the sender of this information. Unauthorized use, disclosure, or copying of this communication or any part thereof is strictly prohibited and may be unlawful.

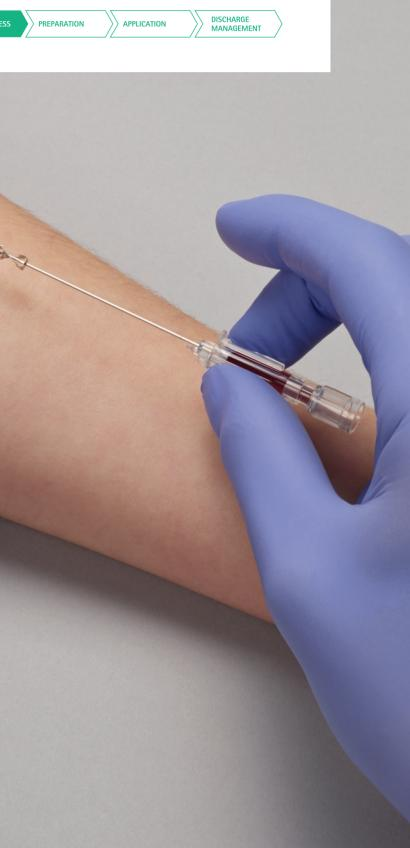
Introcan Safety® 3

Closed IV Cathe Blood Control





Closed IV Catheter with Multi-Access



Introcan Safety[®] 3

Making IV access safer, more comfortable and successful





Power Injectable Suitable for use with power injectors set at a maximum pressure of 300 psi (G18-G24)



Reduced needlestick injuries¹

Improved insertion efficiency^{3,4}

User Benefits

Full Portfolio

Offering a wide range of gauge sizes (G14-G24) and catheter lengths (19 - 50mm)

Making IV Access ...

... convenient for Patients

The unique geometry of the Universal Back Cut Bevel aids in accessing difficult veins by providing a highly flexible pathway for easy catheter insertion with less tearing.²



Universal Back Cut Bevel Wide choice of insertion angles

- Designed for minimal puncture trauma²
- Insertion with less tissue tearing (V-Cut)²

... safer for Patients

A poorly secured IV catheter poses a risk for IV complications such as dislodgements, infiltration, extravasation or phlebitis. The integrated Stabilization Platform of Introcan Safety® 3 is designed to minimize catheter movement to help reduce catheter-related complications.^{7,8,9}



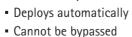
- Stabilization Platform
- Designed to improve catheter stability Raised Luer thread to help connection away from patient skin

... safer for Clinicians

Needlestick injuries (NSI) continue to be one of the highest risks clinicians face during their daily routine: 62% of NSI occur after use, during disposal.⁵ Studies show that passive, fully automatic safety devices are most effective in NSI prevention.^{1,6} With B. Braun's Introcan Safety® 3, clinicians are protected by a truly automatic safety device.

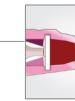


Passive Safety Shield




Requires no use activation





... more Successful

Needle-Flash



Reduced blood exposure during insertion and handling^{3,4} Support in reducing catheter-related complications

... comfortable for Patients

Compared to FEP, PUR material softens at body temperature and is proven to have a positive impact on indwell time and phlebitis risk.12





PUR

For a softer and more comfortable in-dwelling performance¹² **Radiopague Stripes** Good visibility under X-Ray

... convenient for Clinicians

Blood leakage from an IV catheter can happen every time a catheter is placed, connected or disconnected to other Luer devices. Blood spillage interrupts the clinical process and tight workflow, resulting in additional clean-up time and cost.^{10, 11} The Multi-Access Septum is designed to control the flow of blood from the catheter hub during needle withdrawal and while exchanging subsequent Luer connections.



Multi-Access Blood Control Septum

- Helps to prevent blood exposure³
- Works multiple times
- Reduces need for venous compression³
- Improves process efficiency^{3,4}

Multiple attempts to establish an IV access can lead to a delay in treatment. The Double Flashback Technology of Introcan Safety® 3 helps to support first stick success³ through quick visual confirmation that both – needle and catheter - are successfully in the vein.

Catheter-Flash

Double Flashback Technology

- Supports first stick success
- Needle-Flash confirms needle is in the vein
- Catheter-Flash confirms catheter placement